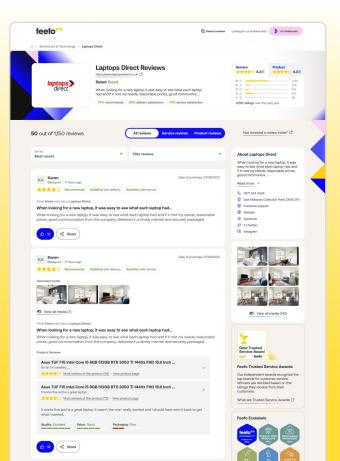


Sleeker layout, intuitive flow, easier to navigate

With our client pages, managing your online reputation and engaging with your customers has never been easier.

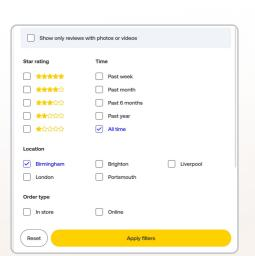
Take advantage of the improved layout and enriched content to elevate your online presence and drive business success.

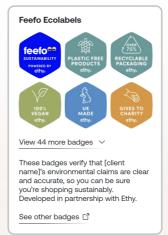





With the new client page, you can expect:

- Enhanced UX
- · Easier to search reviews
- · Improved layout and flow
- · New style Feefo stars
- Trusted Service Award, Feefo sustainability awareness and Treefo displays – if relevant
- Improved UGC displays
- · Business contact details

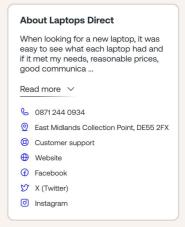






How does it work?

- 1. Head over to the Feefo Hub and navigate to the Settings section.
- 2. Click on "Business Details" to access the page where you can update your business information.
- 3. Fill in the required fields with accurate information about your business.
- Once you've updated your business details, don't forget to save your changes to ensure that they are reflected on your client pages.





To find out more, contact a consultant

Book a demo

Call: +44 203 362 4209 Email: sales@feefo.com

